# Updated Vehicle Inventory Data Focusing on Trucks

Daniel Jenkins & Wenjing Pu Highway Information Seminar November 15, 2017



#### Office Organizational Chart

#### FHWA Office of Highway Policy Information David Winter, PE

#### Motor Fuel and Highway Finance

Ralph Davis
Mike Dougherty
Clarissa Smith
Bryant Gross
Brian Lomax
Helen Davidson

#### Highway System Performance

Chris Allen
Rob Rozycki
Tom Roff
Ron Erickson
Ronald Vaughn, PMP
Justin Clarke, AICP
Jeromy Barnes, GISP
Seemeen Hashem<sup>1</sup>

#### Travel Monitoring and Surveys

Dr. Tianjia Tang, PE
Steven Jessberger
Danny Jenkins, PE
Dr. Patrick Zhang, PE
Dr. Wenjing Pu, PE
Mike Slattery
Dawn Edwards
Vacant
Apara Banerjee<sup>1</sup>

1 - Indicates contractor



#### **Project Tasks**

- Develop Vehicle Inventory Pictorial Illustrations
- Develop Vehicle Axle Spacing Data and Illustrations
- Develop Vehicle Tire Arrangement Data and Illustrations
- Review FHWA 13 Vehicle Classes' Empty GVW, GVWR and Curb Weight Data

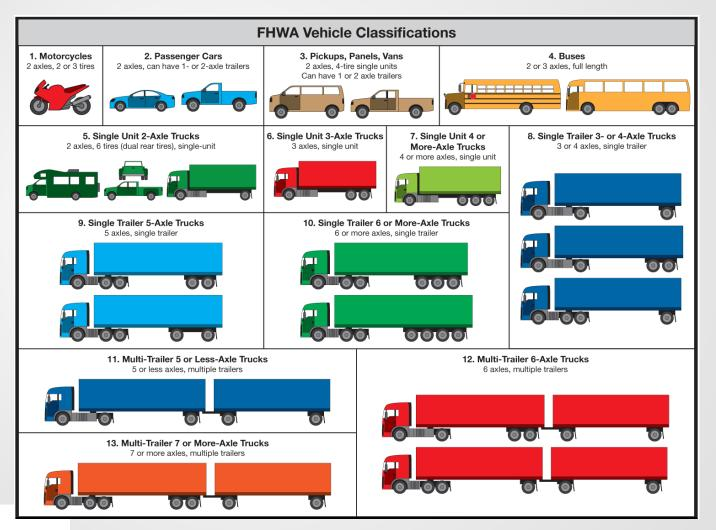


# Vehicle Inventory Pictorial Data

- All 13 FHWA vehicle classes
- Minimum 20 vehicles per vehicle class (only 14 motorcycles, however)
- Minimum 650 vehicles
- Nationwide coverage



#### FHWA 13 vehicle classes





#### **Final Pictorial Count**

Category	Total Count	Side Picture Count	Front Picture Count	Rear Picture Count	Dimension Picture Count
Class 1	14	14	2	2	2
Class 2	20	15	0	0	6
Class 3	36	20	0	0	4
Class 4	29	14	2	2	0
Class 5	23	19	1	1	1
Class 6	39	25	3	4	3
Class 7	36	27	1	1	0
Class 8	60	1	1	0	0
Class 9	75	28	2	1	0
Class 10	138	37	2	2	1
Class 11	30	3	9	0	0
Class 12	32	0	4	2	2
Class 13	172	37	4	4	2
TOTAL	704	240	31	19	21



# Field Trips for Photo/Illustration Data Collection





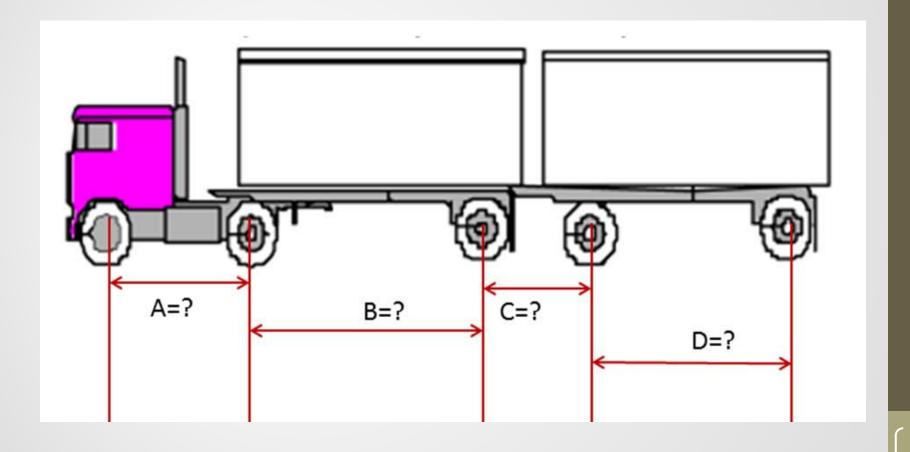
## Class 1- motorcycles





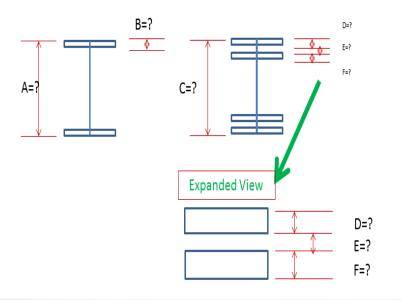


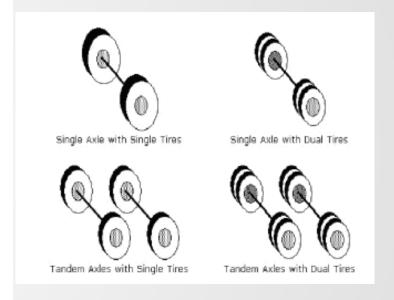
## Axle spacing



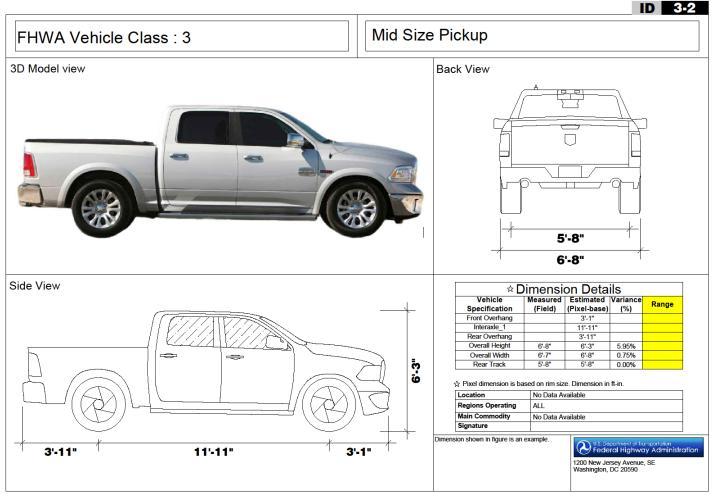


## Tire arrangements



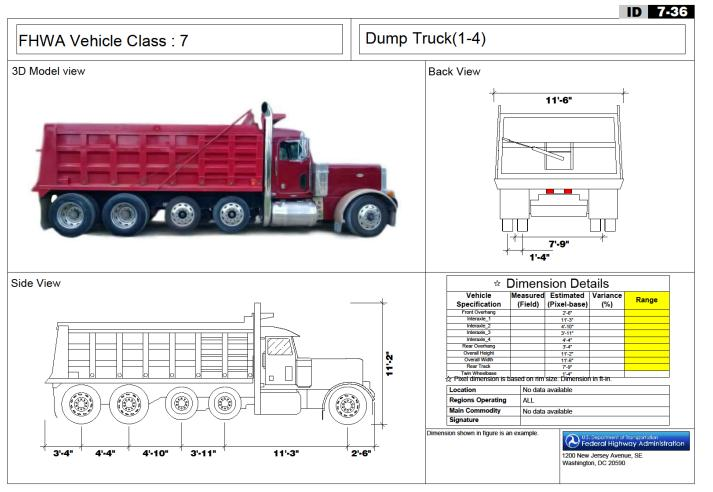


#### Class 3 Example



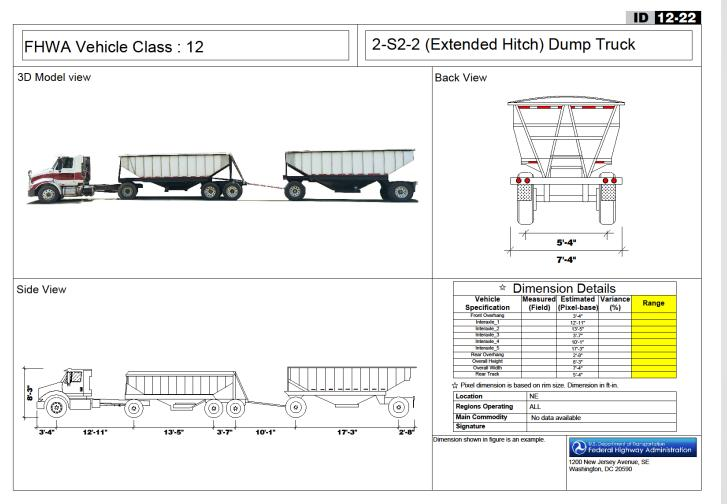


### Class 7 Example





#### Class 12 Example

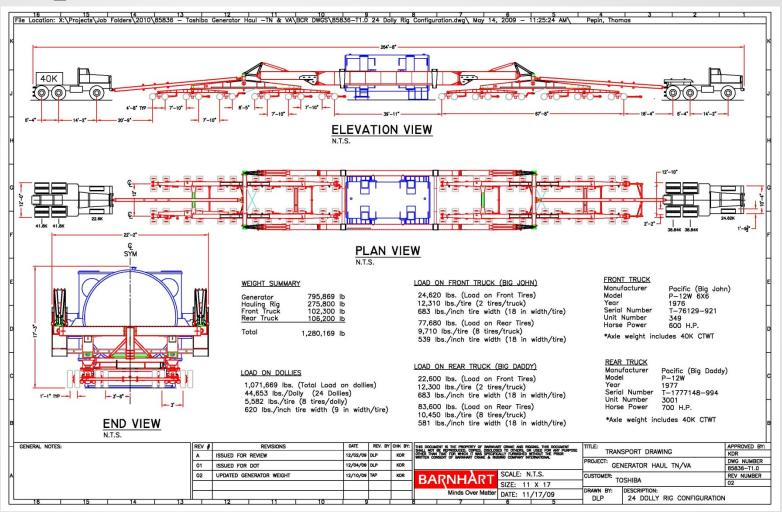




# Unique sightings



#### Superloads





# How can vehicle inventory data be used

- Freight analysis
- Pavement/bridge design
- Geometric design
- Safety analysis
- Environmental analysis (air/noise)
- Origin-Destination (when coupled with signature data)



#### **Questions and Comments**

Daniel Jenkins, PE 1200 New Jersey Ave. SE Washington DC 20590 202-366-1067 Daniel.jenkins@dot.gov

