ERRATA

Date: September 5, 2017

Issuing Office: Federal Highway Administration—Office of Infrastructure Research,

Development, and Technology

Address: Turner-Fairbank Highway Research Center, 6300 Georgetown Pike,

McLean, VA 22101

Name of Document: Pavement Performance Measures and Forecasting and the Effects of

Maintenance and Rehabilitation Strategy on Treatment Effectiveness

FHWA Publication No.: FHWA-HRT-16-047

This report was revised under the following title, *Pavement Performance Measures and Forecasting and the Effects of Maintenance and Rehabilitation Strategy on Treatment Effectiveness (Revised)* (FHWA-HRT-17-095), available at www.fhwa.dot.gov/publications/research/infrastructure/pavements/ltpp/17095/index.cfm.

The following changes were made to the document after publication on the Federal Highway Administration website:

Location: page 244, table 109: Table was replaced in its entirety with the following:

Deflection	Distance from FWD	Regression Terms and Values		
Sensor	load (inches)	$\alpha_{\rm i} (\text{E-05})$	$\beta_{\rm i}$ (E-03)	γi
d_1	0	7.09	-18.24	1.930
d_2	8	3.72	-10.62	1.562
d_3	12	2.45	-7.33	1.394
d_4	18	1.59	-4.44	1.233
d_5	24	1.37	-3.00	1.143
d_6	36	1.65	-2.04	1.062
d_7	60	1.83	-2.18	1.062

1 inch = 25.4 mm.

Location: page 245, table 110: Table was replaced in its entirety with the following:

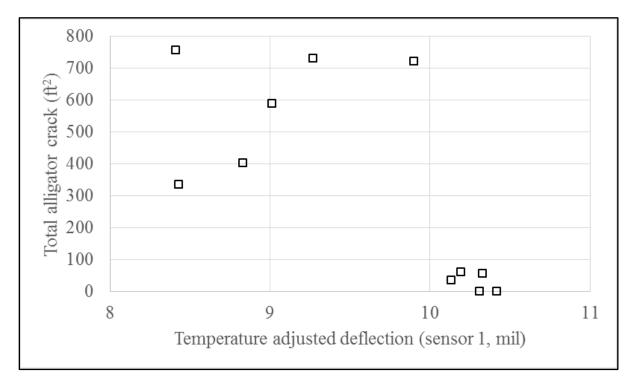
	Regression Value			
Regression Parameter	\boldsymbol{A}	В	С	
α_1	-1.429E-09	_	_	
α_2	_	2.293E-07	_	
α_3			4.839E-04	
β_1	1.631E-07	_	_	
β_2		-2.964E-05	_	
β_3	_	_	-4.232E-02	
γ1	-5.516E-06	_		
γ_2		1.221E-03		
γ_3			1.881	
δ_1	7.086E-05	_		
δ_2		-1.831E-02		

[—]Indicates not applicable.

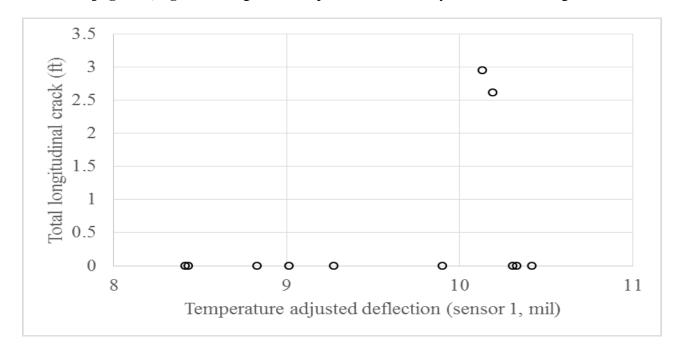
Location: page 248, table 111: Table was replaced in its entirety with the following:

Regression	Average Reg	Overall			
Term	WF	WNF	DF	DNF	Average
α_1	-1.94E-09	-1.27E-09	-8.70E-10	-1.63E-09	-1.43E-09
α_2	2.82E-07	2.18E-07	1.62E-07	2.49E-07	2.29E-07
α_3	6.73E-04	4.04E-04	3.23E-04	5.58E-04	4.84E-04
β_1	2.34E-07	1.39E-07	9.97E-08	1.75E-07	1.63E-07
β_2	-3.88E-05	-2.67E-05	-2.05E-05	-3.21E-05	-2.96E-05
β_3	-5.74E-02	-3.55E-02	-3.00E-02	-4.88E-02	-4.23E-02
γ_1	-8.35E-06	-4.24E-06	-3.71E-06	-5.71E-06	-5.52E-06
γ_2	1.67E-03	1.03E-03	8.69E-04	1.34E-03	1.22E-03
γ_3	2.19	1.65	1.90	1.85	1.88
δ_{1}	1.07E-04	4.61E-05	6.81E-05	6.73E-05	7.09E-05
δ_2	-2.54E-02	-1.32E-02	-1.82E-02	-1.77E-02	-1.83E-02

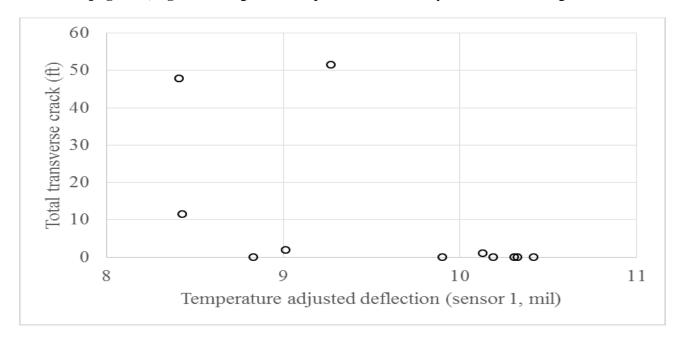
Location: page 252, figure 83: Figure was replaced in its entirety with the following:



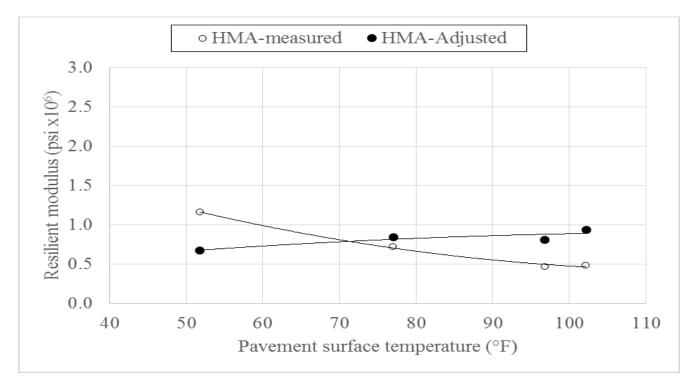
Location: page 252, figure 84: Figure was replaced in its entirety with the following:



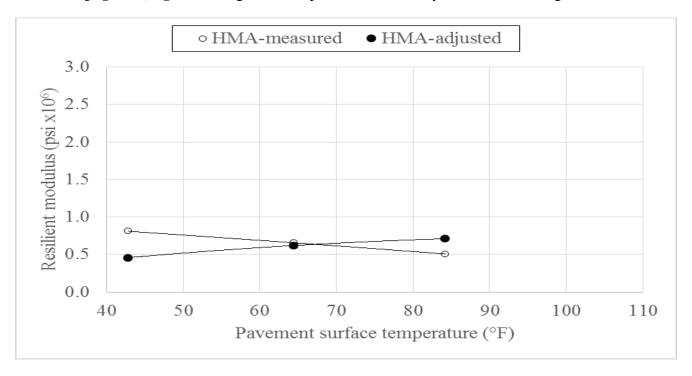
Location: page 253, figure 85: Figure was replaced in its entirety with the following:



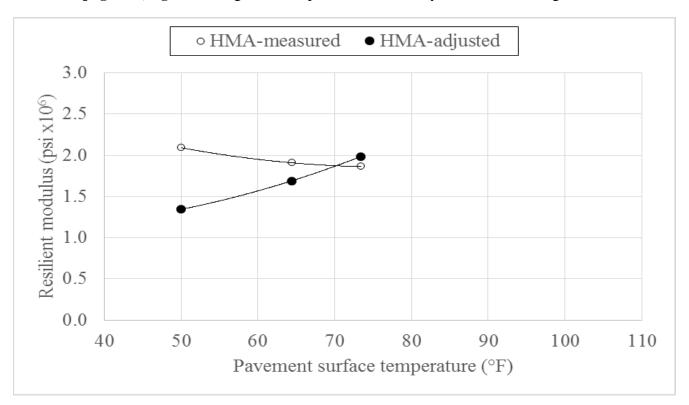
Location: page 256, figure 86: Figure was replaced in its entirety with the following:



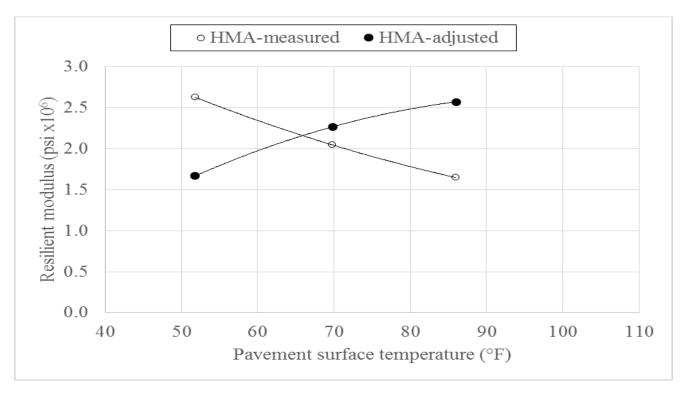
Location: page 256, figure 87: Figure was replaced in its entirety with the following:



Location: page 257, figure 88: Figure was replaced in its entirety with the following:



Location: page 257, figure 89: Figure was replaced in its entirety with the following:



Location: page 258, figure 90: Figure was replaced in its entirety with the following:

