

GARDEN CITY TERMINAL

- 9,693 ft (2,955 m) of contiguous berth
- 1,345 acres (544.3 ha) terminal area

- 36 Container cranes
- 158 Rubber-tired gantries





CY2019

(JANUARY - DECEMBER 2019)

HIGHLIGHTS

CY2019 Container Volume

+5.7%

4,599,173 TEUs

+247,197 TEUs

Laden Imports

+6.6%

Laden Exports

+1.8%

Empties

+10.2%

Total Container Tonnage- 33.9M

+4.9%

• Gate Moves- 3.0M

+3.9%

Average Turn times

37/56 Minutes

CY2019 Records

Total Tonnage

Container Tonnage

Container/TEU Throughput

Gate Moves

Intermodal Rail



SAVANNAH:#3 AND FASTEST GROWING

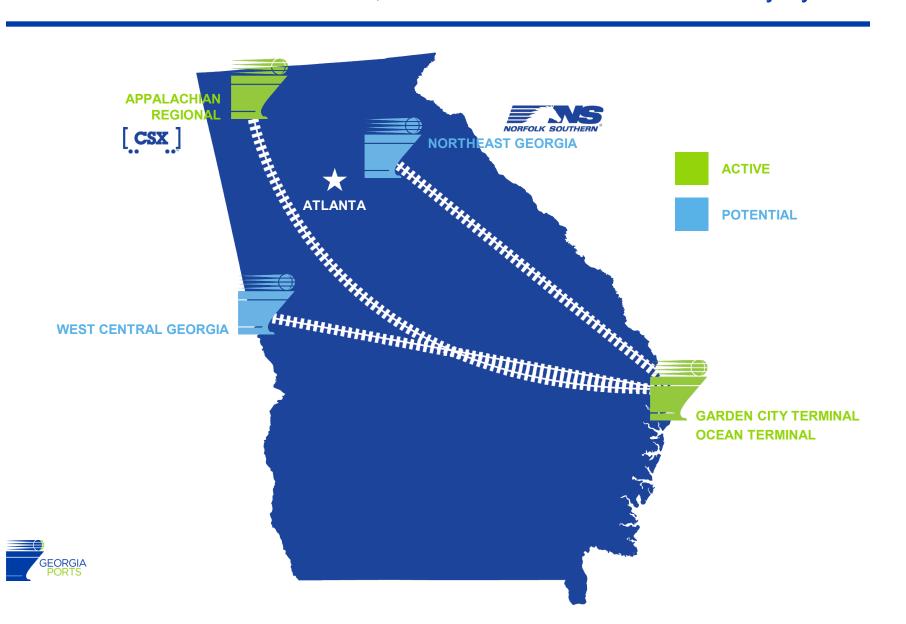
PORT GATEWAY	CY2004 TEUs	CY2019 TEUs
1. LA/LONG BEACH	13,101,292	16,969,664
2. NY/NJ	4,478,480	7,471,131
3. SAVANNAH	1,663,122	4,599,174
4. SEA/TAC	2,897,286	3,058,345
5. HOUSTON	1,380,599	2,987,291
6. VIRGINIA	1,808,933	2,937,962
7. OAKLAND	2,047,504	2,500,433
8. CHARLESTON	1,863,918	2,436,187
9. MIAMI/PT EV	1,725,933	2,182,395
10. MARYLAND	553,697	1,073,750
TOP TEN TOTAL	31,520,764	46,216,333

CAGR CY2019 vs. CY2004 1.7% 3.5% 7.0% 0.4% 5.3% 3.3% 1.3% 1.8% 1.6% 4.5% 2.6%

Source: AAPA; throughput excluding domestic

NETWORK GEORGIA

Statewide Initiative to Take 250,000 Trucks Off the Road Annually by 2025



GARDEN CITY TERMINAL: INTERMODAL GATEWAY

POPULATION = CARGO



Key Savannah Intermodal Features:

- 20% of U.S. population best served by Garden City Terminal (GCT)
- Top 6 rail intermodal markets for GCT:

 - 1. Atlanta, GA 4. Charlotte, NC
 - 2. Memphis, TN 5. Huntsville, AL

- 3. Nashville, TN 6. Birmingham, AL
- 45% of U.S. population accessible via intermodal rail service from GCT
- Growth targets include:

 - 1. Memphis, TN 4. Louisville, KY

 - 2. Chicago, IL 5. Cincinnati, OH
 - 3. St. Louis, IL
- 6. Columbus, OH



Served by both CSX & NS Served by CSX

Served by NS





THE CHATHAM ICTF

Served by



- RTGs
- Working Tracks: (3) 2,000 ft (610 m)

Total = 6,000 ft (1,829 m)

• Storage Tracks: 11,615 ft (3,540 m)

THE MASON ICTF

Served by



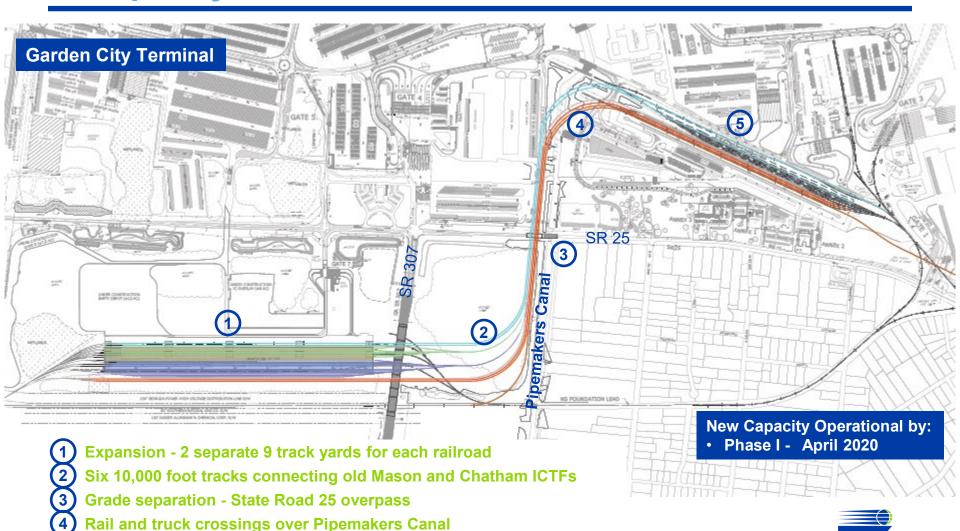
- Toplifts
- Working Tracks: (5) 2,500 ft (762 m)

Total = 12,500 ft (3,810 m)

 Storage Tracks: 8,000 ft (2,438 m)



Capacity Doubles With 100,000 Feet of New Rail



Track expansion provides additional storage capacity

Two Facilities Become One by Spring 2021


- Georgia Ports investment of \$225M doubles capacity to 1 million units
- The largest rail intermodal facility on the East Coast
- 100% on-dock with connectivity to CSX & NS
- Capacity to build or receive 4 10,000 foot trains







June 2020



June 2020





APPALACHIAN REGIONAL PORT

- GPA owned & operated
- 3 working tracks total 6K ft
- 50K container capacity per year
- 3 Rubber-tired gantries
- 42 acres terminal area
- In-bond shipments



NORTHEAST GEORGIA INLAND PORT

DIRECT RAIL ROUTE TO/FROM GARDEN CITY TERMINAL





- Significant concentration of distribution centers and manufacturers in and around the site
- Potential lift estimate exceeds 150,000 per JLL
- Secures market via the Savannah Gateway
- Insures GPA customers have viable and low cost logistics solutions to this key region of the State
- Reduces truck traffic in and around Atlanta
- Located near I-985 and I-85





