Highway Statistics Series

State Statistical Abstracts

New York

2018

2014

22.0 M -

18.0 M -

140.0 B -

130.0 В —

120.0 B -

110.0 B -

13.5 M -

12.0 M

10.5 M -

2015

20.0 M



2018

19.5 M

123.5 B

12.2 M

Population

19,542,209

6.0% of national



Land Area

(sq. miles)

47,126

1.3% of national



Vehicle Miles Traveled (millions)

123,510

3.8% of national



Public Road Length

(miles)

113,533

2.7% of national



Public Road Lane Miles

239,580

2.7% of national





12.0 M -11.5 M 10.5 M -

Population 2016

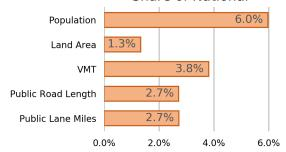
VMT

Driver Licenses

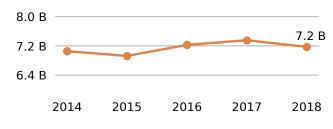
Vehicle Registrations

2017

Share of National

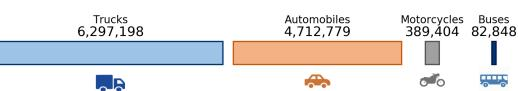


Motor Fuel Use (Gallons)



Vehicle Registrations 11,482,229

4.2% of national

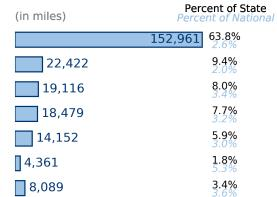


State Statistical Abstracts 2018

Public Road Length

Public Road Lane Miles

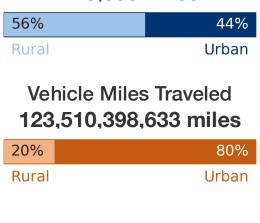




Share of Road Miles and Vehicle Miles Traveled

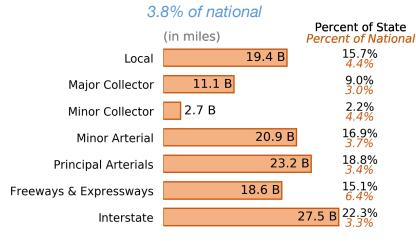
Road Length **VMT** (miles) (millions) 113,533 123,510 67.4% Local 15.7% Major Collector 9.8% 9.0% Minor Collector 8.4% 2.2% • Minor Arterial 7.3% • 16.9% **Principal Arterials** 4.6% • 18.8% Freeways & Expressways 0.9% . 15.1% 22.3% Interstate 1.5% •

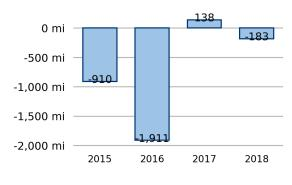
Public Road Length 113,533 miles



Vehicle Miles Traveled (Millions) 123,510

New Lane Miles Added Annually

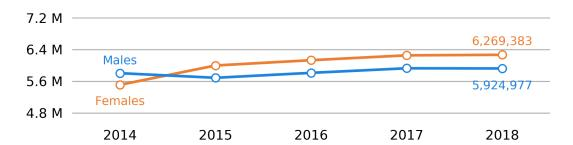


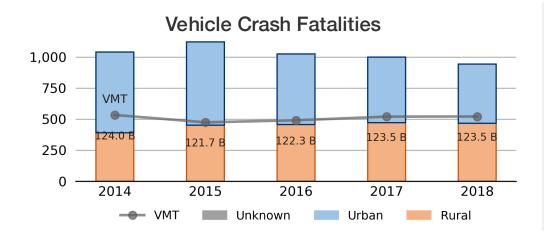


New York Page 2 of 3

State Statistical Abstracts 2018







Motor Fuel Use 7,169,720 (thousand gallons) State Tax Rate (per gallon) Gasoline \$0.249 **Diesel \$0.231**

Highway Funding Revenue \$11,935,829

(thousands)



Bonds

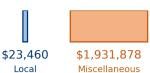
\$1,608,725 Federal

Payments



Appropriations

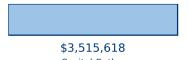






Highway Funding Expenditures \$9,596,701

(thousands)



\$782,864







Governments

and Other





Capital Outlay

Interest

and Services

Administration and Misc.

Bond Retirement

Grants-in-aid Highway Law to Locals Enforcment

New York Page 3 of 3