### **Highway Statistics Series**

#### **State Statistical Abstracts**

## Pennsylvania

2018



2018

2017

#### **Population**

12,807,060

3.9% of national



44,743

1.3% of national



102,109

3.2% of national



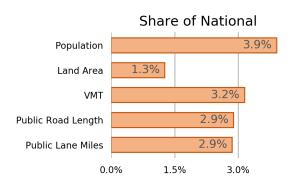
120,590

2.9% of national

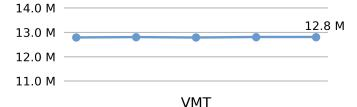


2.9% of national









110.0 B 100.0 B 100.0 B

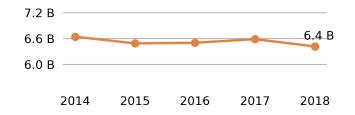
#### **Driver Licenses**



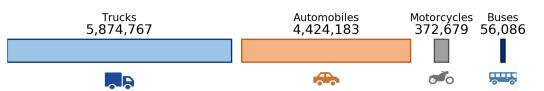
### Vehicle Registrations



#### Motor Fuel Use (Gallons)



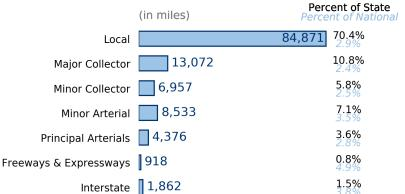
Vehicle
Registrations
10,727,715
3.9% of national

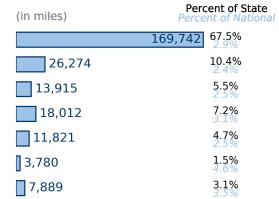


State Statistical Abstracts 2018

#### **Public Road Length**

#### **Public Road Lane Miles**

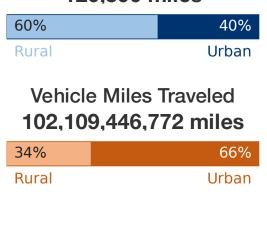




### Share of Road Miles and Vehicle Miles Traveled

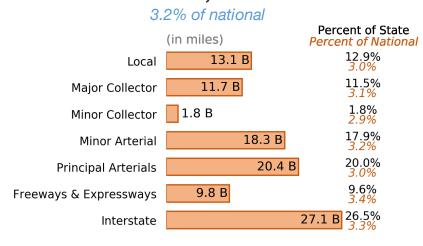
#### Road Length **VMT** (miles) (millions) 120,590 102,109 70.4% Local 12.9% Major Collector 10.8% 11.5% Minor Collector 5.8% • 1.8% • Minor Arterial 7.1% • 17.9% **Principal Arterials** 3.6% • 20.0% Freeways & Expressways 0.8% . 9.6% 26.5% Interstate 1.5% •

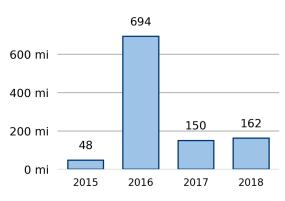
## Public Road Length 120,590 miles



# Vehicle Miles Traveled (Millions) 102,109

# New Lane Miles Added Annually

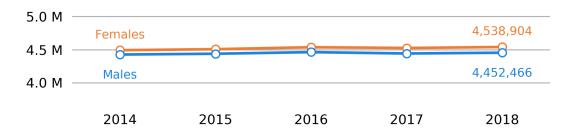


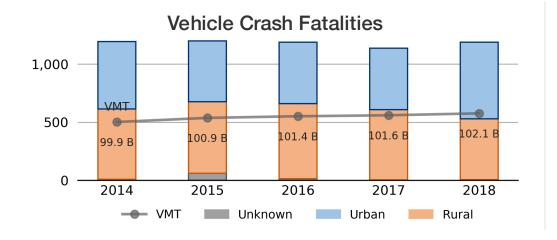


Pennsylvania Page 2 of 3

State Statistical Abstracts 2018








## **Motor Fuel Use** 6,412,953 (thousand gallons) State Tax Rate (per gallon) Gasoline \$0.576 **Diesel \$0.741**

## Highway Funding Revenue \$11,201,699

(thousands)









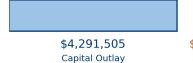
and Other





**Highway Funding Expenditures** \$11,528,923

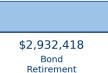
(thousands)















Maintenance and Services

Administration and Misc.

Grants-in-aid to Locals

Highway Law Enforcment

Pennsylvania Page 3 of 3