

# Special Issue

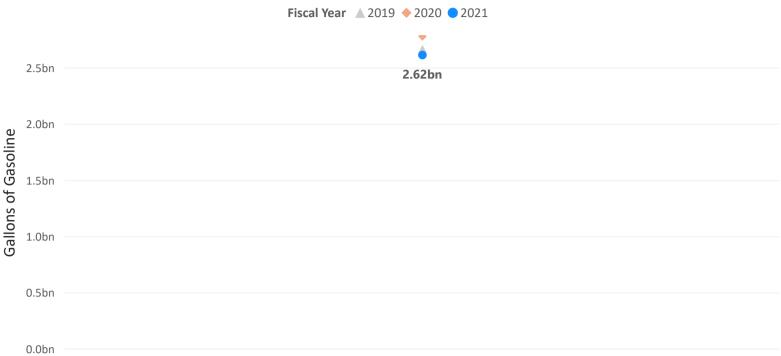
Weekly Motor Fuel Report

Office of Highway **Policy Information**  Gasoline Product Supplied for Fiscal Year Week No. 1 Data complete through 10/2/2020

**Excludes Diesel and Alternative Fuels** 

Gasoline product supplied totaled 2.62 billion gallons in week 1. This is an increase of 4.3% from the previous week.

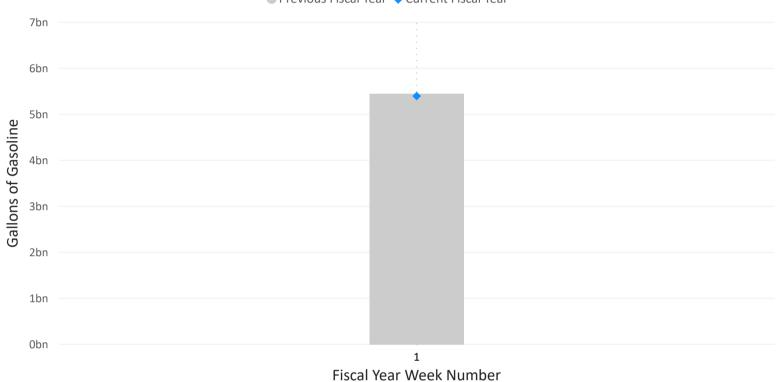
#### Weekly Gasoline Product Supplied



## Gasoline product supplied compared to the same week last year decreased by -5.96%.

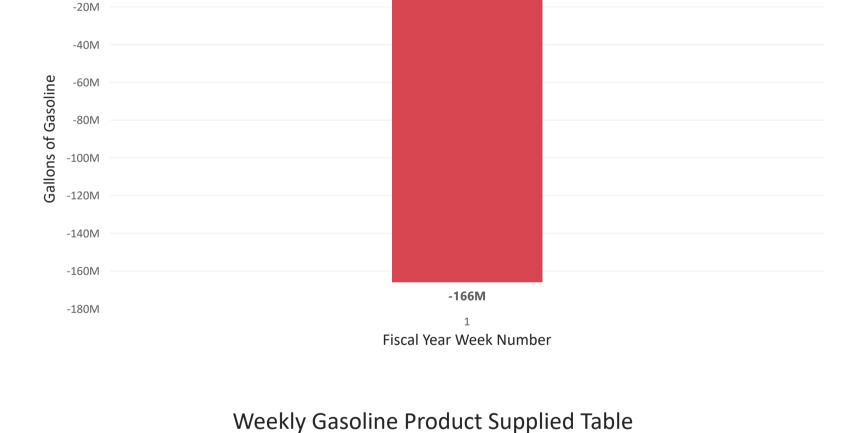
Fiscal Year Week Number

## Weekly Cumulative Gallons of Gasoline Product Supplied



By this week in 2020, 0.17 billion less gallons of gasoline have been supplied than by the same week in 2019.

#### Cumulative Difference in Gallons of Gasoline Product Supplied in the US by Week (2021 - 2020) 0M



#### Production Week Last Year Production 2,615,424,000 2,781,240,000 2,615,424,000 -165,816,000

Previous Year

Difference From Same

**Current Year Cumulative** 

Cumulative

-165,816,000

**Current Year** 

Production

Fiscal

Week

Total	2,615,424,000	2,781,240,000	-165,816,000	2,615,424,000	-165,816,000