

Special Issue

Weekly Motor Fuel Report

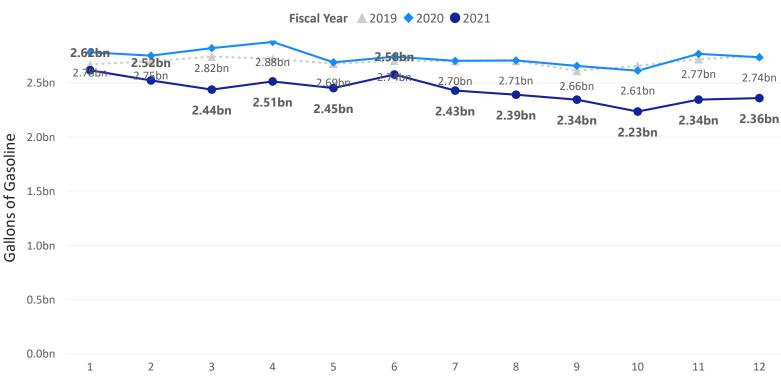
Office of Highway **Policy Information**

Gasoline Product Supplied for Fiscal Year Week No. 12 Data complete through 12/18/2020

Excludes Diesel and Alternative Fuels

Gasoline product supplied totaled 2.36 billion gallons in week 12. This is an increase of 0.59% from the previous week.

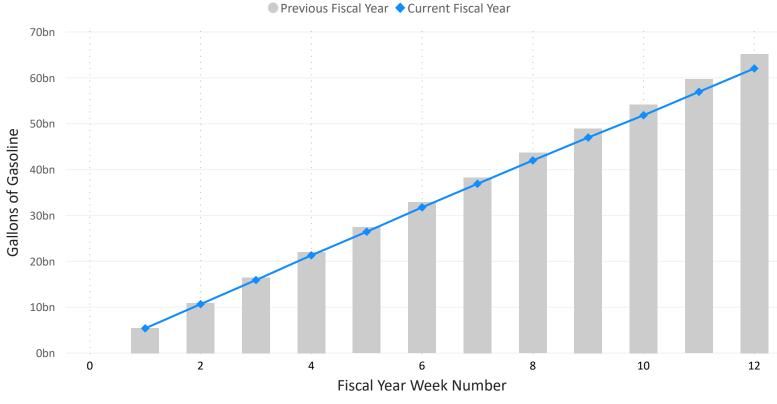
Weekly Gasoline Product Supplied



Gasoline product supplied compared to the same week last year decreased by -13.77%.

Fiscal Year Week Number

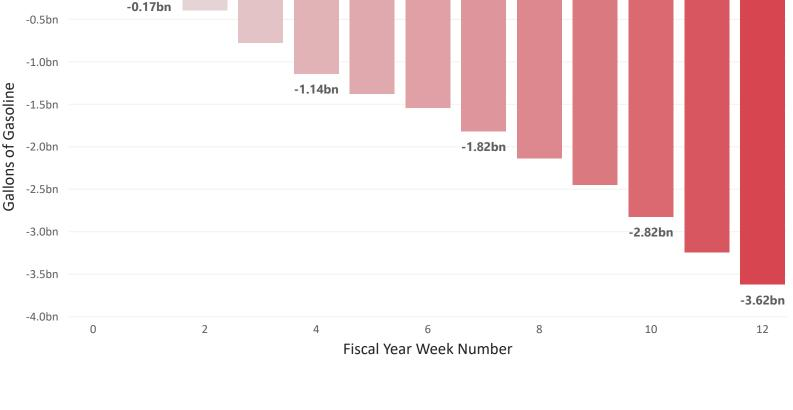
Weekly Cumulative Gallons of Gasoline Product Supplied



By this week in 2020, 3.62 billion less gallons of gasoline have been supplied than by the same week in 2019.

by Week (2021 - 2020) 0.0bn

Cumulative Difference in Gallons of Gasoline Product Supplied in the US



Difference From Same Current Year Cumulative

Weekly Gasoline Product Supplied Table

Week	Production	Production	Week Last Year	Production	Difference
1	2,615,424,000	2,781,240,000	-165,816,000	2,615,424,000	-165,816,000
2	2,521,344,000	2,750,076,000	-228,732,000	5,136,768,000	-394,548,000
3	2,436,966,000	2,819,460,000	-382,494,000	7,573,734,000	-777,042,000
4	2,512,230,000	2,876,496,000	-364,266,000	10,085,964,000	-1,141,308,000
5	2,450,784,000	2,688,630,000	-237,846,000	12,536,748,000	-1,379,154,000
6	2,576,028,000	2,740,374,000	-164,346,000	15,112,776,000	-1,543,500,000
7	2,427,852,000	2,702,448,000	-274,596,000	17,540,628,000	-1,818,096,000
8	2,389,926,000	2,705,976,000	-316,050,000	19,930,554,000	-2,134,146,000
9	2,344,062,000	2,655,408,000	-311,346,000	22,274,616,000	-2,445,492,000
10	2,234,400,000	2,611,308,000	-376,908,000	24,509,016,000	-2,822,400,000
11	2,344,650,000	2,766,834,000	-422,184,000	26,853,666,000	-3,244,584,000
12	2,358,468,000	2,735,082,000	-376,614,000	29,212,134,000	-3,621,198,000

32,833,332,000

29,212,134,000

Total

-3,621,198,000

29,212,134,000

-3,621,198,000