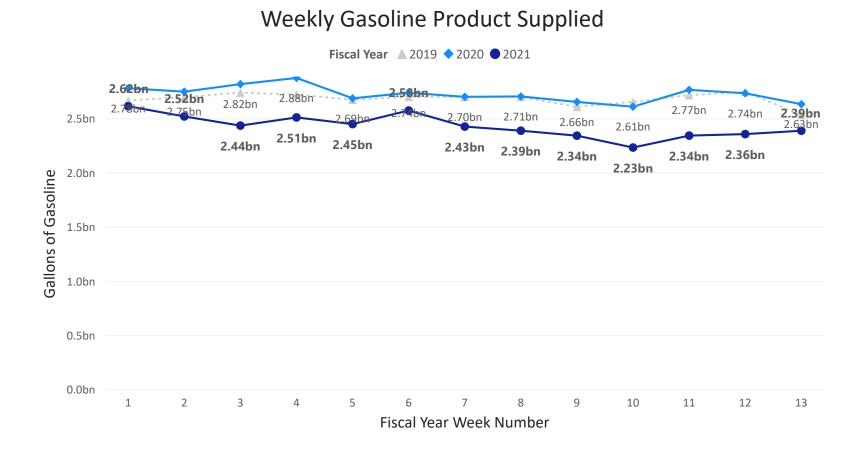


Special Issue

Weekly Motor Fuel Report

Office of Highway **Policy Information** Gasoline Product Supplied for Fiscal Year Week No. 13 Data complete through 12/25/2020 **Excludes Diesel and Alternative Fuels**

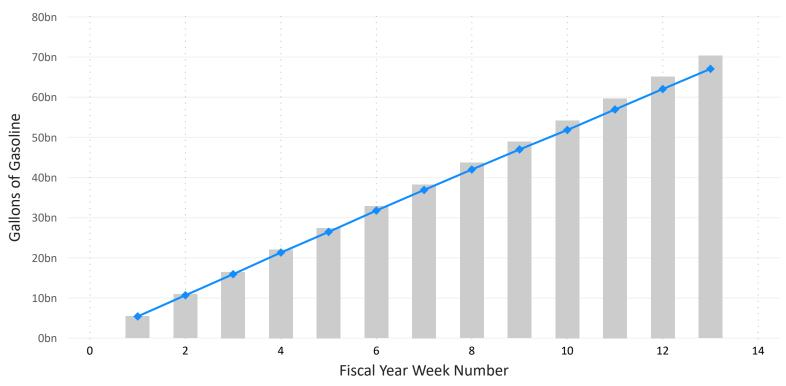
Gasoline product supplied totaled 2.39 billion gallons in week 13. This is an increase of 1.32% from the previous week.



Gasoline product supplied compared to the same week last year decreased by -9.3%.

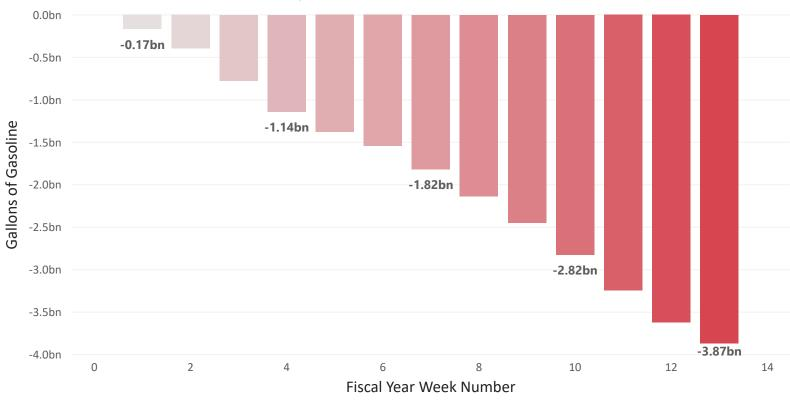
Weekly Cumulative Gallons of Gasoline Product Supplied

Previous Fiscal Year Current Fiscal Year



By this week in 2020, 3.87 billion less gallons of gasoline have been supplied than by the same week in 2019.

Cumulative Difference in Gallons of Gasoline Product Supplied in the US by Week (2021 - 2020)



Weekly Gasoline Product Supplied Table

Fiscal	Current Year	Previous Year	Difference From Same	Current Year Cumulative	Cumulative
FISCAL		FIEVIOUS IEdi			Culturative

Fiscal Week	Current Year Production	Previous Year Production	Difference From Same Week Last Year	Current Year Cumulative Production	Cumulative Difference
1	2,615,424,000	2,781,240,000	-165,816,000	2,615,424,000	-165,816,000
2	2,521,344,000	2,750,076,000	-228,732,000	5,136,768,000	-394,548,000
3	2,436,966,000				
4	2,512,230,000	2,876,496,000	-364,266,000	10,085,964,000	-1,141,308,000
5	2,450,784,000	2,688,630,000	-237,846,000	12,536,748,000	-1,379,154,000
6	2,576,028,000	2,740,374,000	-164,346,000	15,112,776,000	-1,543,500,000
7	2,427,852,000	2,702,448,000	-274,596,000	17,540,628,000	-1,818,096,000
8	2,389,926,000	2,705,976,000	-316,050,000	19,930,554,000	-2,134,146,000
9	2,344,062,000	2,655,408,000	-311,346,000	22,274,616,000	-2,445,492,000
10	2,234,400,000	2,611,308,000	-376,908,000	24,509,016,000	-2,822,400,000
11	2,344,650,000	2,766,834,000	-422,184,000	26,853,666,000	-3,244,584,000
12	2,358,468,000	2,735,082,000	-376,614,000	29,212,134,000	-3,621,198,000
13	2,389,632,000	2,634,534,000	-244,902,000	31,601,766,000	-3,866,100,000
Total	31,601,766,000	35,467,866,000	-3,866,100,000	31,601,766,000	-3,866,100,000

Source: Derived from U.S. Product Supplied of Finished Motor Gasoline, Weekly, U.S. Energy Information Administration, published 12/30/2020

Please direct questions to: PolicyInfoFeedback@dot.gov