

Special Issue

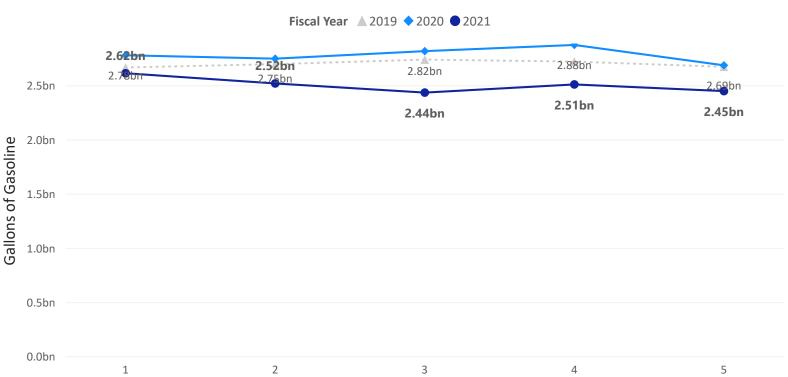
Weekly Motor Fuel Report

Office of Highway **Policy Information** Gasoline Product Supplied for Fiscal Year Week No. 5 Data complete through 10/30/2020

Excludes Diesel and Alternative Fuels

Gasoline product supplied totaled 2.45 billion gallons in week 5. This is a decrease of -2.45% from the previous week.

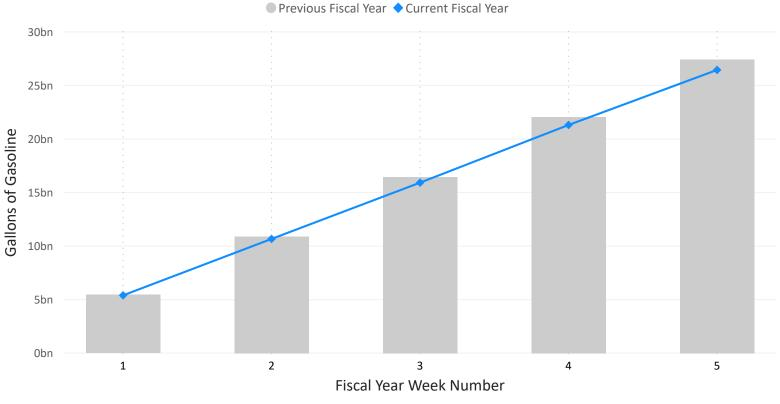
Weekly Gasoline Product Supplied



Fiscal Year Week Number

Gasoline product supplied compared to the same week last year decreased by -8.85%.

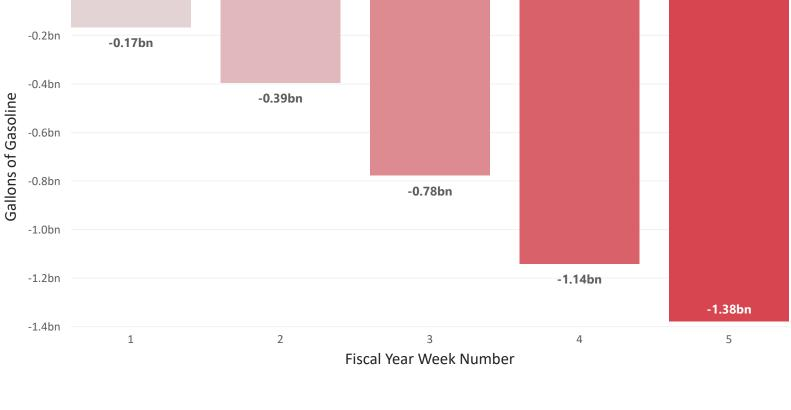
Weekly Cumulative Gallons of Gasoline Product Supplied



By this week in 2020, 1.38 billion less gallons of gasoline have been supplied than by the same week in 2019.

by Week (2021 - 2020) 0.0bn

Cumulative Difference in Gallons of Gasoline Product Supplied in the US



Difference From Same Current Year Cumulative

Weekly Gasoline Product Supplied Table

| Fiscal Week | Current Year Production | Previous Year Production | Difference From Same Week Last Year | Current Year Cumulative Production | Cumulative Difference |
|----------------|----------------------------|-----------------------------|--|---------------------------------------|--------------------------|
| 1 | 2,615,424,000 | 2,781,240,000 | -165,816,000 | 2,615,424,000 | -165,816,000 |
| 2 | 2,521,344,000 | 2,750,076,000 | -228,732,000 | 5,136,768,000 | -394,548,000 |
| 3 | 2,436,966,000 | 2,819,460,000 | -382,494,000 | 7,573,734,000 | -777,042,000 |
| 4 | 2,512,230,000 | 2,876,496,000 | -364,266,000 | 10,085,964,000 | -1,141,308,000 |
| 5 | 2,450,784,000 | 2,688,630,000 | -237,846,000 | 12,536,748,000 | -1,379,154,000 |
| Total | 12,536,748,000 | 13,915,902,000 | -1,379,154,000 | 12,536,748,000 | -1,379,154,000 |
| | | | | | |

Source: Derived from U.S. Product Supplied of Finished Motor Gasoline, Weekly, U.S. Energy Information Administration, published 11/4/2020