

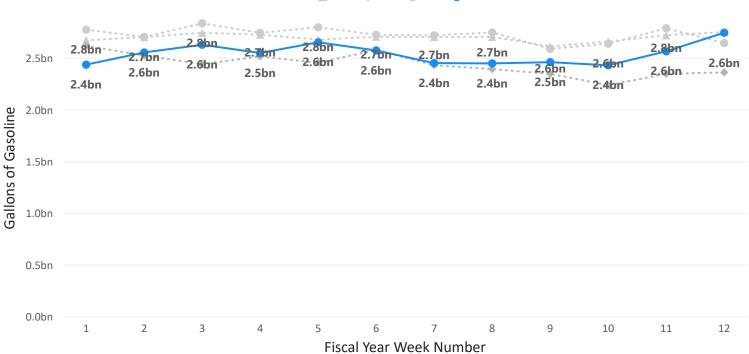
Special Issue

Weekly Motor Fuel Report

Office of Highway Policy Information Gasoline Product Supplied for Fiscal Year Week No. 12 Data complete through 12/23/2022

Excludes Diesel and Alternative Fuels

Gasoline product supplied totaled 2.74 billion gallons in week 12. This is an increase of 7.03% from the previous week.

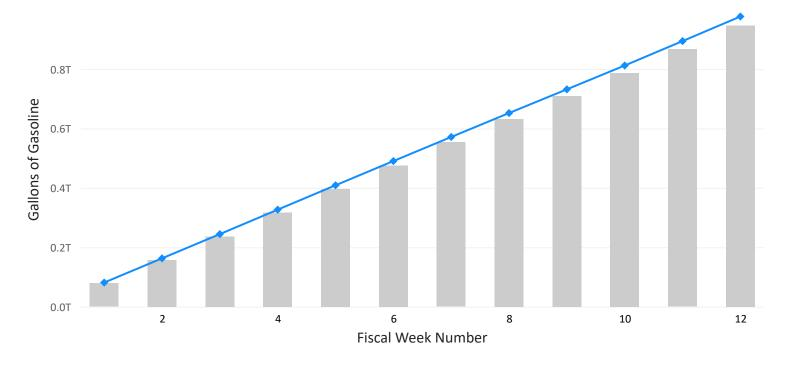


Weekly Gasoline Product Supplied

Fiscal Year 🔺 2019 🔶 2021 🔵 2022 🔵 2023

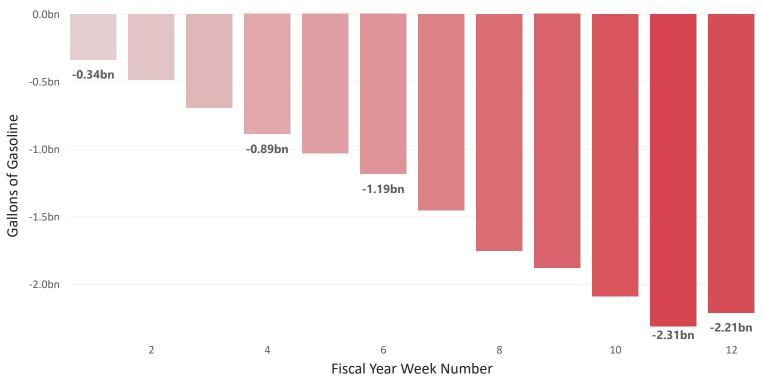
Gasoline product supplied compared to the same week in FY 2022 increased by 3.79%, increased by 16.27% for the same week in FY 2021, and decreased by -0.22% for the same week in FY 2019

Weekly Cumulative Gallons of Gasoline Product Supplied



By this week in FY 2023 2.21 billion less gallons of gasoline have been supplied than by the same week in FY2022.

Cumulative Difference in Gallons of Gasoline Product Supplied in the US by Week (FY 2023 - FY 2022)



Weekly Gasoline Product Supplied Table

Fiscal Week Number	Current Year Production	Previous Year Production	Difference From Same Week Last Year	Current Year Cumulative Production	Cumulative Difference
1	2,433,144,000	2,771,538,000	-338,394,000	2,433,144,000	-338,394,000
2	2,551,332,000	2,700,684,000	-149,352,000	4,984,476,000	-487,746,000
3	2,625,420,000	2,832,396,000	-206,976,000	7,609,896,000	-694,722,000
4	2,546,040,000	2,740,962,000	-194,922,000	10,155,936,000	-889,644,000
5	2,649,234,000	2,794,176,000	-144,942,000	12,805,170,000	-1,034,586,000
6	2,570,148,000	2,722,146,000	-151,998,000	15,375,318,000	-1,186,584,000
7	2,448,138,000	2,716,854,000	-268,716,000	17,823,456,000	-1,455,300,000
8	2,445,198,000	2,744,196,000	-298,998,000	20,268,654,000	-1,754,298,000
9	2,457,252,000	2,586,024,000	-128,772,000	22,725,906,000	-1,883,070,000
10	2,426,970,000	2,635,122,000	-208,152,000	25,152,876,000	-2,091,222,000
11	2,561,916,000	2,784,768,000	-222,852,000	27,714,792,000	-2,314,074,000
12	2,742,138,000	2,641,884,000	100,254,000	30,456,930,000	-2,213,820,000
Total	30,456,930,000	32,670,750,000	-2,213,820,000	30,456,930,000	-2,213,820,000

Source: Derived from U.S. Product Supplied of Finished Motor Gasoline, Weekly, U.S. Energy Information Administration, published 12/29/2022

Please direct questions to: <u>PolicyInfoFeedback@dot.gov</u>