

## Special Issue

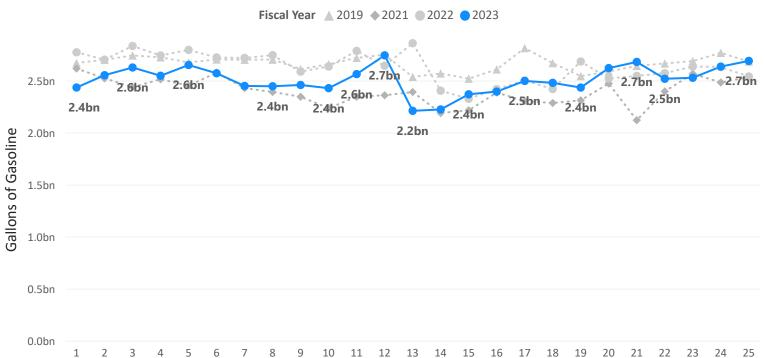
Weekly Motor Fuel Report

Office of Highway **Policy Information**  Gasoline Product Supplied for Fiscal Year Week No. 25 Data complete through 3/24/2023

**Excludes Diesel and Alternative Fuels** 

Gasoline product supplied totaled 2.69 billion gallons in week 25. This is an increase of 2.06% from the previous week.

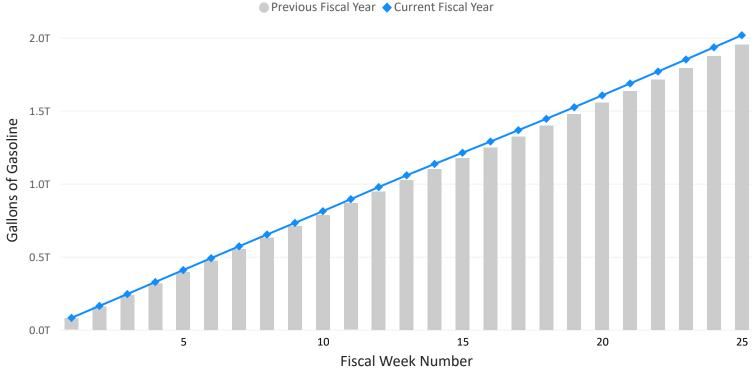
## Weekly Gasoline Product Supplied



Fiscal Year Week Number

Gasoline product supplied compared to the same week in FY 2022 increased by 5.88%, increased by 6.14% for the same week in FY 2021, and increased by 0.23% for the same week in FY 2019

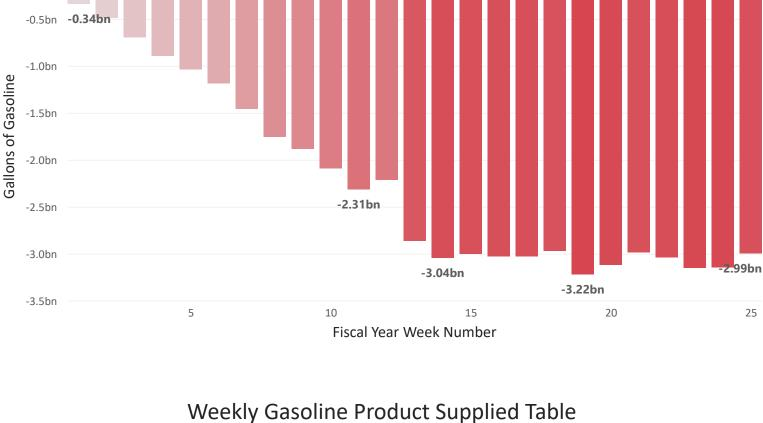
## Weekly Cumulative Gallons of Gasoline Product Supplied



By this week in FY 2023 2.99 billion less gallons of gasoline have been supplied than by the same week in FY 2022.



Cumulative Difference in Gallons of Gasoline Product Supplied in the



## Production Production Week Last Year **Cumulative Production**

Difference From Same

**Current Year** 

Cumulative

Difference

-2,993,508,000

62,721,666,000

**Previous Year** 

Fiscal Week

Number

Total

62,721,666,000

**Current Year** 

1	2,433,144,000	2,771,538,000	-338,394,000	2,433,144,000	-338,394,000
2	2,551,332,000	2,700,684,000	-149,352,000	4,984,476,000	-487,746,000
3	2,625,420,000	2,832,396,000	-206,976,000	7,609,896,000	-694,722,000
4	2,546,040,000	2,740,962,000	-194,922,000	10,155,936,000	-889,644,000
5	2,649,234,000	2,794,176,000	-144,942,000	12,805,170,000	-1,034,586,000
6	2,570,148,000	2,722,146,000	-151,998,000	15,375,318,000	-1,186,584,000
7	2,448,138,000	2,716,854,000	-268,716,000	17,823,456,000	-1,455,300,000
8	2,445,198,000	2,744,196,000	-298,998,000	20,268,654,000	-1,754,298,000
9	2,457,252,000	2,586,024,000	-128,772,000	22,725,906,000	-1,883,070,000
10	2,426,970,000	2,635,122,000	-208,152,000	25,152,876,000	-2,091,222,000
11	2,561,916,000	2,784,768,000	-222,852,000	27,714,792,000	-2,314,074,000
12	2,742,138,000	2,641,884,000	100,254,000	30,456,930,000	-2,213,820,000
13	2,209,116,000	2,858,856,000	-649,740,000	32,666,046,000	-2,863,560,000
14	2,222,052,000	2,402,568,000	-180,516,000	34,888,098,000	-3,044,076,000
15	2,367,876,000	2,324,364,000	43,512,000	37,255,974,000	-3,000,564,000
16	2,393,748,000	2,417,856,000	-24,108,000	39,649,722,000	-3,024,672,000
17	2,496,354,000	2,500,470,000	-4,116,000	42,146,076,000	-3,028,788,000
18	2,477,832,000	2,418,444,000	59,388,000	44,623,908,000	-2,969,400,000
19	2,432,556,000	2,683,044,000	-250,488,000	47,056,464,000	-3,219,888,000
20	2,619,540,000	2,519,580,000	99,960,000	49,676,004,000	-3,119,928,000
21	2,678,928,000	2,545,158,000	133,770,000	52,354,932,000	-2,986,158,000
22	2,517,228,000	2,570,442,000	-53,214,000	54,872,160,000	-3,039,372,000
23	2,526,636,000	2,634,828,000	-108,192,000	57,398,796,000	-3,147,564,000

24 2,634,240,000 2,629,536,000 4,704,000 60,033,036,000 -3,142,860,000 25 2,688,630,000 2,539,278,000 149,352,000 62,721,666,000 -2,993,508,000

-2,993,508,000

65,715,174,000

Please direct questions to: PolicyInfoFeedback@dot.gov