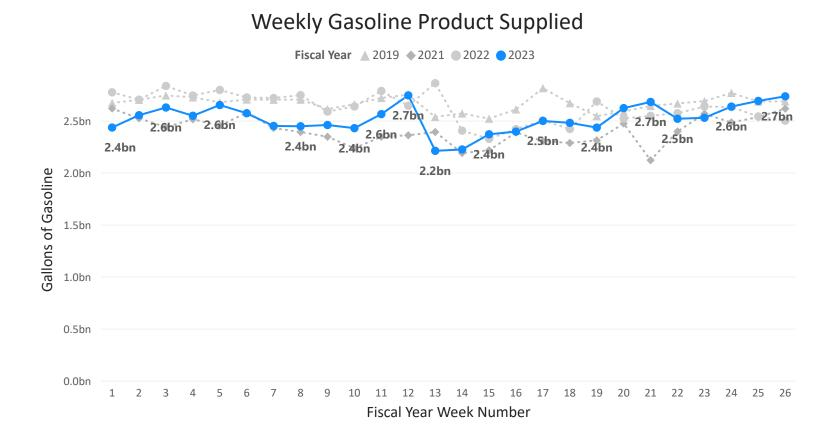


Special Issue

Weekly Motor Fuel Report

Office of Highway Policy Information Gasoline Product Supplied for Fiscal Year Week No. 26 Data complete through 3/31/2023 Excludes Diesel and Alternative Fuels

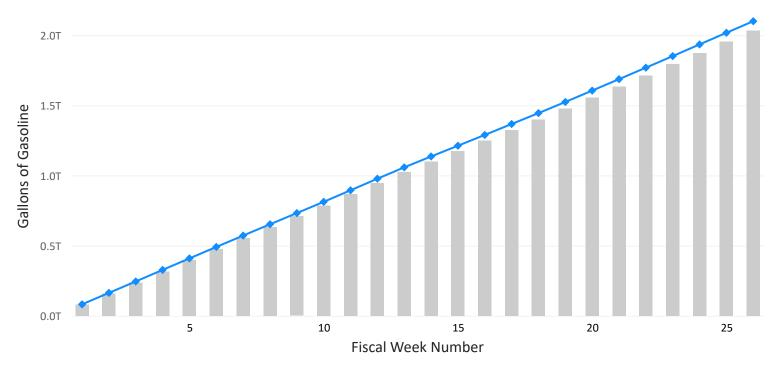
Gasoline product supplied totaled 2.73 billion gallons in week 26. This is an increase of 1.64% from the previous week.



Gasoline product supplied compared to the same week in FY 2022 increased by 9.37%, increased by 4.54% for the same week in FY 2021, and increased by 1.8% for the same week in FY 2019

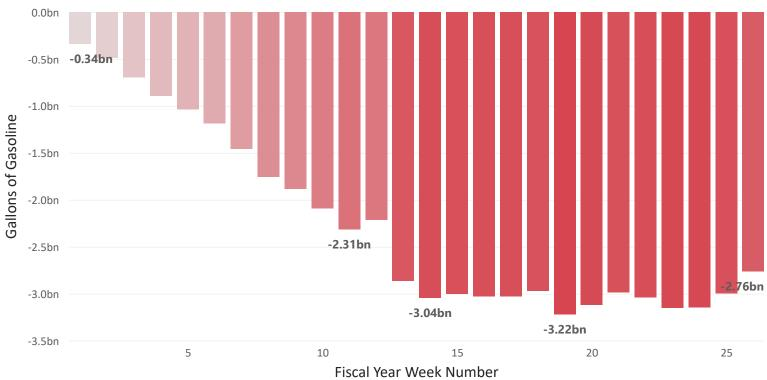
Weekly Cumulative Gallons of Gasoline Product Supplied

Previous Fiscal Year Current Fiscal Year



By this week in FY 2023 2.76 billion less gallons of gasoline have been supplied than by the same week in FY 2022.

Cumulative Difference in Gallons of Gasoline Product Supplied in the US by Week (FY 2023 - FY 2022)



Weekly Gasoline Product Supplied Table

Fiscal Week	Current Year	Previous Year	Difference From Same	Current Year	Cumulative
Number	Production	Production	Week Last Year	Cumulative Production	Difference
1	2,433,144,000	2,771,538,000	-338,394,000	2,433,144,000	-338,394,000

Total	65,454,396,000	68,213,880,000	-2,759,484,000	65,454,396,000	-2,759,484,000
26	2,732,730,000	2,498,706,000	234,024,000	65,454,396,000	-2,759,484,000
25	2,688,630,000	2,539,278,000	149,352,000	62,721,666,000	-2,993,508,000
24	2,634,240,000	2,629,536,000	4,704,000	60,033,036,000	-3,142,860,000
23	2,526,636,000	2,634,828,000	-108,192,000	57,398,796,000	-3,147,564,000
22	2,517,228,000	2,570,442,000	-53,214,000	54,872,160,000	-3,039,372,000
21	2,678,928,000	2,545,158,000	133,770,000	52,354,932,000	-2,986,158,000
20	2,619,540,000	2,519,580,000	99,960,000	49,676,004,000	-3,119,928,000
19	2,432,556,000	2,683,044,000	-250,488,000	47,056,464,000	-3,219,888,000
18	2,477,832,000	2,418,444,000	59,388,000	44,623,908,000	-2,969,400,000
17	2,496,354,000	2,500,470,000	-4,116,000	42,146,076,000	-3,028,788,000
16	2,393,748,000	2,417,856,000	-24,108,000	39,649,722,000	-3,024,672,000
15	2,367,876,000	2,324,364,000	43,512,000	37,255,974,000	-3,000,564,000
14	2,222,052,000	2,402,568,000	-180,516,000	34,888,098,000	-3,044,076,000
13	2,209,116,000	2,858,856,000	-649,740,000	32,666,046,000	-2,863,560,000
12	2,742,138,000	2,641,884,000	100,254,000	30,456,930,000	-2,213,820,000
11	2,561,916,000	2,784,768,000	-222,852,000	27,714,792,000	-2,314,074,000
10	2,426,970,000	2,635,122,000	-208,152,000	25,152,876,000	-2,091,222,000
9	2,457,252,000	2,586,024,000	-128,772,000	22,725,906,000	-1,883,070,000
8	2,445,198,000	2,744,196,000	-298,998,000	20,268,654,000	-1,754,298,000
7	2,448,138,000	2,716,854,000	-268,716,000	17,823,456,000	-1,455,300,000
6	2,570,148,000	2,722,146,000	-151,998,000	15,375,318,000	-1,186,584,000
5	2,649,234,000	2,794,176,000	-144,942,000	12,805,170,000	-1,034,586,000
4	2,546,040,000	2,740,962,000	-194,922,000	10,155,936,000	-889,644,000
3	2,625,420,000	2,832,396,000	-206,976,000	7,609,896,000	-694,722,000
2	2,551,332,000	2,700,684,000	-149,352,000	4,984,476,000	-487,746,000

Source: Derived from U.S. Product Supplied of Finished Motor Gasoline, Weekly, U.S. Energy Information Administration, published 4/5/2023

Please direct questions to: <u>PolicyInfoFeedback@dot.gov</u>