# Federal Highway Administration

## Special Issue

Weekly Motor Fuel Report

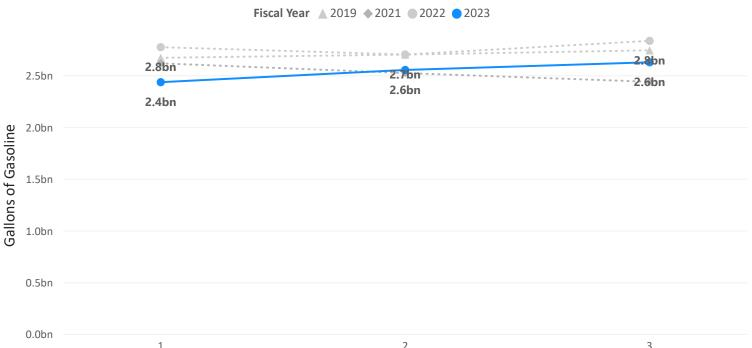
Office of Highway **Policy Information** 

Gasoline Product Supplied for Fiscal Year Week No. 3 Data complete through 10/21/2022

**Excludes Diesel and Alternative Fuels** 

Gasoline product supplied totaled 2.63 billion gallons in week 3. This is an increase of 2.9% from the previous week.

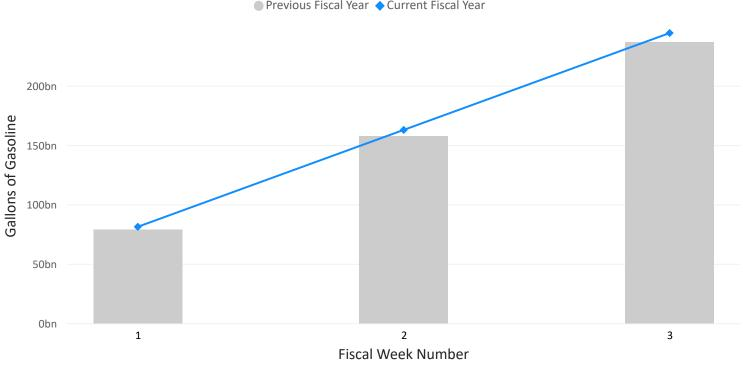
### Weekly Gasoline Product Supplied



Gasoline product supplied compared to the same week in FY 2022 decreased by -7.31%, increased by 7.73% for the same week in FY 2021, and decreased by -4.23% for the same week in FY 2019

Fiscal Year Week Number

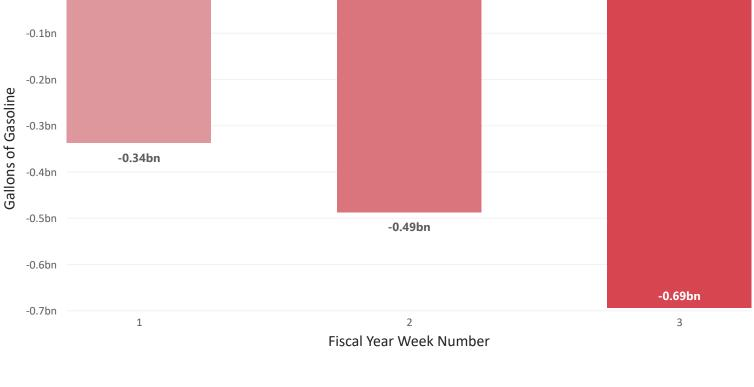
## Weekly Cumulative Gallons of Gasoline Product Supplied



By this week in 2023 0.69 billion less gallons of gasoline have been supplied than by the same week in 2022.

### by Week (2023 - 2022) 0.0bn

Cumulative Difference in Gallons of Gasoline Product Supplied in the US



#### Weekly Gasoline Product Supplied Table **Current Year Previous Year** Difference From Same **Current Year**

Cumulative

Fiscal Week

Number	Production	Production	Week Last Year	Cumulative Production	Difference
1	2,433,144,000	2,771,538,000	-338,394,000	2,433,144,000	-338,394,000
2	2,551,332,000	2,700,684,000	-149,352,000	4,984,476,000	-487,746,000
3	2,625,420,000	2,832,396,000	-206,976,000	7,609,896,000	-694,722,000
Total	7,609,896,000	8,304,618,000	-694,722,000	7,609,896,000	-694,722,000

Source: Derived from U.S. Product Supplied of Finished Motor Gasoline, Weekly, U.S. Energy Information Administration, published 10/26/2022

Please direct questions to: PolicyInfoFeedback@dot.gov