

Special Issue

Weekly Motor Fuel Report

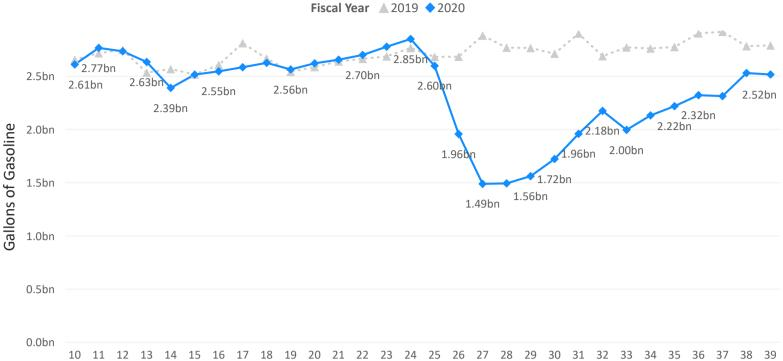
Office of Highway **Policy Information**

Gasoline Product Supplied for Fiscal Year Week No. 39 Data complete through 6/26/2020

Excludes Diesel and Alternative Fuels

Gasoline product supplied totaled 2.52 billion gallons in week 39. This is a decrease of -0.55% from the previous week.

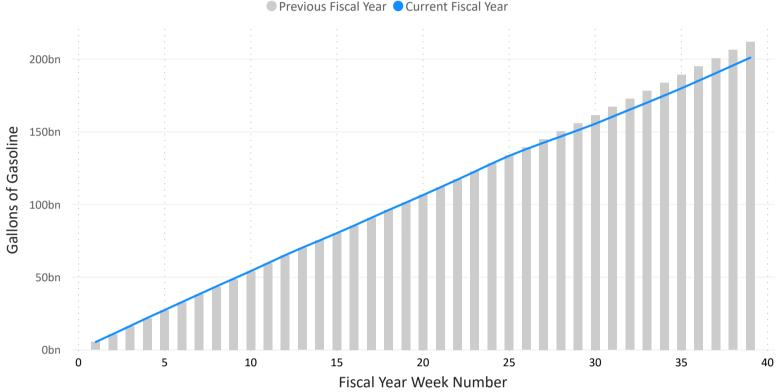
Weekly Gasoline Product Supplied



Gasoline product supplied compared to the same week last year decreased by -9.81%.

Fiscal Year Week Number

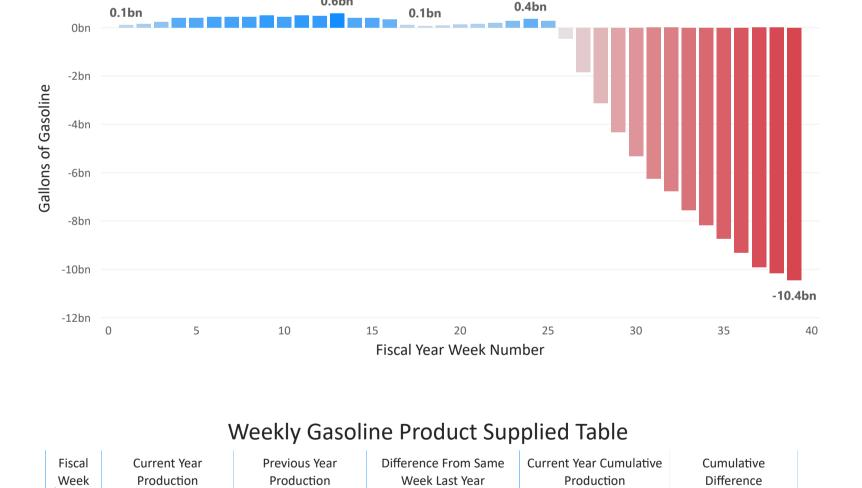
Weekly Cumulative Gallons of Gasoline Product Supplied



have been supplied than by the same week in 2019.

By this week in 2020, 10.44 billion less gallons of gasoline

Cumulative Difference in Gallons of Gasoline Product Supplied in the US by Week (2020 - 2019) 2bn 0.6bn



-45,276,000

2,611,308,000

-45,276,000

-10,940,034,000

-10,940,034,000

70,574,112,000

70,574,112,000

2,656,584,000

2,611,308,000

2,516,934,000

70,574,112,000

39

Total

	2,012,000,000	2,030,301,000	13,270,000	2,011,000,000	13,270,000
11	2,766,834,000	2,717,442,000	49,392,000	5,378,142,000	4,116,000
12	2,735,082,000	2,748,312,000	-13,230,000	8,113,224,000	-9,114,000
13	2,634,534,000	2,535,162,000	99,372,000	10,747,758,000	90,258,000
14	2,391,102,000	2,568,090,000	-176,988,000	13,138,860,000	-86,730,000
15	2,516,052,000	2,518,110,000	-2,058,000	15,654,912,000	-88,788,000
16	2,546,628,000	2,607,192,000	-60,564,000	18,201,540,000	-149,352,000
17	2,585,142,000	2,811,816,000	-226,674,000	20,786,682,000	-376,026,000
18	2,626,302,000	2,667,462,000	-41,160,000	23,412,984,000	-417,186,000
19	2,564,268,000	2,542,512,000	21,756,000	25,977,252,000	-395,430,000
20	2,621,892,000	2,587,200,000	34,692,000	28,599,144,000	-360,738,000
21	2,656,290,000	2,640,414,000	15,876,000	31,255,434,000	-344,862,000
22	2,700,684,000	2,664,228,000	36,456,000	33,956,118,000	-308,406,000
23	2,778,006,000	2,687,160,000	90,846,000	36,734,124,000	-217,560,000
24	2,850,624,000	2,766,246,000	84,378,000	39,584,748,000	-133,182,000
25	2,598,078,000	2,682,456,000	-84,378,000	42,182,826,000	-217,560,000
26	1,957,746,000	2,684,514,000	-726,768,000	44,140,572,000	-944,328,000
27	1,489,110,000	2,882,964,000	-1,393,854,000	45,629,682,000	-2,338,182,000
28	1,493,814,000	2,769,480,000	-1,275,666,000	47,123,496,000	-3,613,848,000
29	1,561,434,000	2,766,246,000	-1,204,812,000	48,684,930,000	-4,818,660,000
30	1,722,840,000	2,713,032,000	-990,192,000	50,407,770,000	-5,808,852,000
31	1,959,216,000	2,902,074,000	-942,858,000	52,366,986,000	-6,751,710,000
32	2,175,012,000	2,689,512,000	-514,500,000	54,541,998,000	-7,266,210,000
33	1,996,260,000	2,772,126,000	-775,866,000	56,538,258,000	-8,042,076,000
34	2,132,382,000	2,761,836,000	-629,454,000	58,670,640,000	-8,671,530,000
35	2,219,406,000	2,775,654,000	-556,248,000	60,890,046,000	-9,227,778,000
36	2,322,600,000	2,903,838,000	-581,238,000	63,212,646,000	-9,809,016,000
37	2,313,780,000	2,918,832,000	-605,052,000	65,526,426,000	-10,414,068,000
38	2,530,752,000	2,783,004,000	-252,252,000	68,057,178,000	-10,666,320,000

Source: Derived from U.S. Product Supplied of Finished Motor Gasoline, Weekly, U.S. Energy Information

2,790,648,000

81,514,146,000

-273,714,000

-10,940,034,000